Say Good-Bye to Varicose Veins

Jie Mao, M.D.
Interventional Radiology
303-500-8034



Varicose Veins













Telangiectasia







Spider Veins













Forms of "varicose veins"

- Ropey bulging veins
- Spider veins
- Telangiectasias
- No visible veins but symptoms



Varicose Veins: Epidemiology

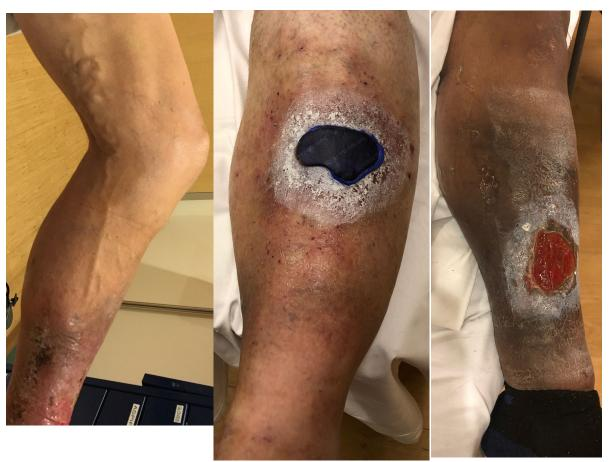
- Affects 50.5% of women, 30.1% of men
- Incidence increases with age, obesity
- Combined congenital and environmental causes
- Not just cosmetic can be medically very dangerous
- Can have symptoms with no visible veins



Varicose Veins: Symptoms

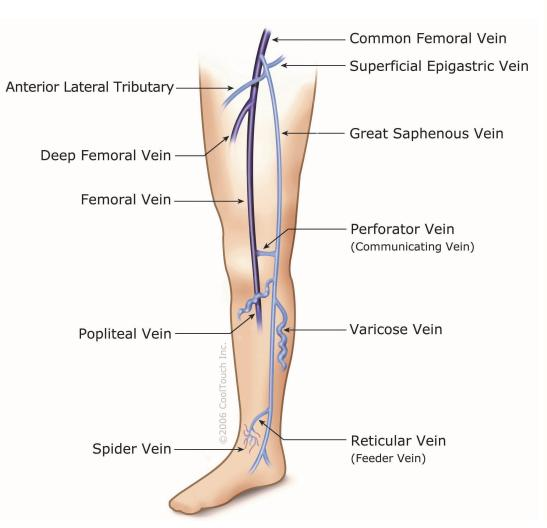
- HASTI: Heaviness, achiness, swelling, throbbing, itching
- Restlessness, cramps
- Venous stasis cellulitis or dermatitis: redness, hyperpigmentation; lipodermatosclerosis
- Venous stasis ulceration: scaling, non-healing or recurrent ulcers
- Usually worse at end of day, or with prolonged standing or increased activity

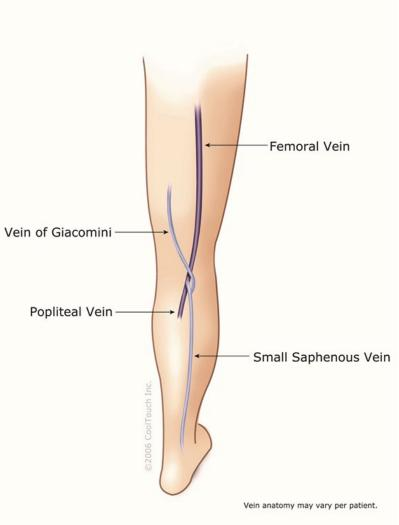
Venous Stasis Dermatitis, Lipodermatosclerosis, Ulceration





Vein Anatomy





Venous Blood Flow

Valvular Incompetence

Normal Vein with Correctly Working Valves and Blood Flow

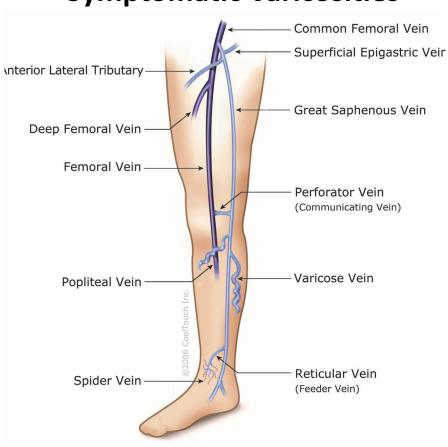


Valves open to allow blood to move up towards the heart and then close, preventing blood from flowing back down the leg again. Varicose Vein with Abnormal Vein Valves and Blood Flow



Damaged valves allow blood to flow backwards down the leg.

Symptomatic Varicosities



Valvular Physiology

https://youtu.be/Ce2TjGY-r1o





Have You Heard This?

- "Live with it!" "Nothing can be done."
- "My mom had horrible varicose veins...but she didn't do anything about them..."
- "My doctor says they are just cosmetic."
- "I've always had these symptoms, but never thought they might be due to veins."



Self Care Measures

- Exercise to improve circulation:
 - Bicycling and swimming
 - When sitting down, rotate feet at the ankles, extend legs, contract calf
 - High-impact exercises such as running may be uncomfortable
- Maintain a healthy weight



Self Care Measures

- Elevate legs
 - At or above heart level
 - Avoid crossing legs
 - When sitting, use foot rest
- Avoid long periods of sitting or standing
- Compression, Compression

Compression Stockings

 Minimum 20-30mmHg compression, 30-40mmHg if possible







Self Care Measures

- Draxe.com:
 - Essential oils:
 - cypress essential oil: 5 drops twice a day x few weeks
 - Anti-inflammatory diet: high in fiber, antioxidants,
 Mg++, diuretics, apple cider vinegar, witch hazel
 - Herbs: horse chestnut, bilberry, butcher's broom
- Homeopathicdoctor.co.in:
 - Hamamelis, pulsatilla, graphite, arnica



Traditionally Accepted Treatments

- Local wound care
- Foam or saline sclerotherapy
- Vein stripping or ligation
- Surgical phlebectomy

New, Minimally Invasive Treatments

ClosureFast/EVLT/CTEV/VNUS
Microfoam Sclerotherapy
Microphlebectomy
Non-Thermal Ablation

(Varithena, VenaSeal)





Ultrasound: Key to Success

- Identifies locations of valvular incompetence.
 Ultrasound and consultation appointment at the same time
- Ultrasound done personally by the operating physician

Venous Reflux

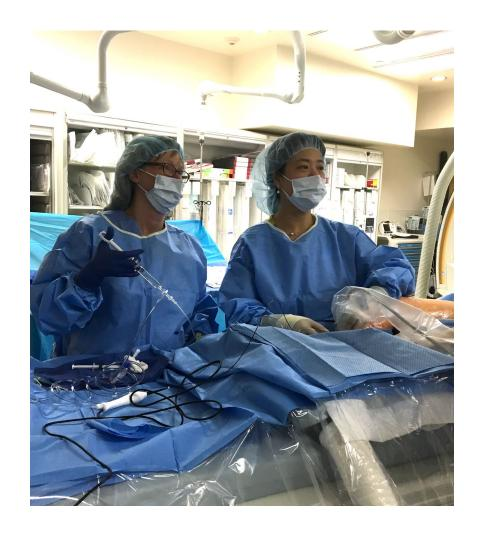
 https://youtu.be/2Mbyec6cy8

- Types of treatments needed are determined at time of consultation
- Insurance preauthorization done prior to scheduling procedure
- IR staff will call when insurance approval received



Varicose Vein Procedures at BCH

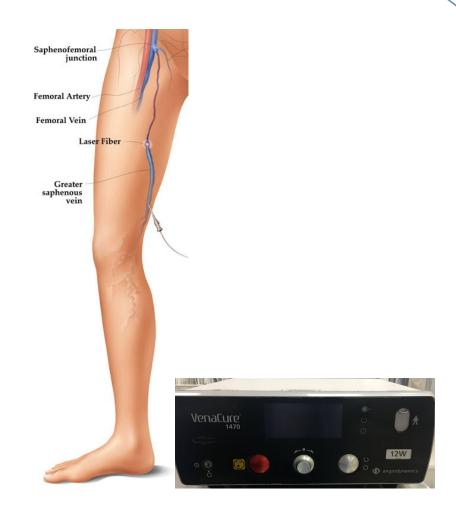
- Completely sterile environment
- IR staff and nurses assist MD
- Conscious sedation if needed





Laser Ablation

- Tumescent anesthesia delivered throughout treatment zone
- Laser ablation :
 - VenaCure EVLT system
 - 1470nm laser from AngioDynamics







What about those ropes?





Microphlebectomy











Outcomes

- Resolution of ropey varicosities
- Minimal scar or discoloration
- Elimination of medical risks















Sept.



Dec.





Boulder Community Health

Telangiectasia/Spiders







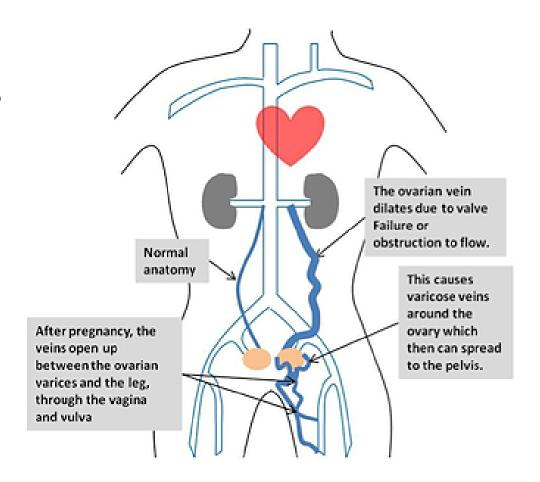


Spiders and Telangiectasias

https://youtu.be/Xs-r3-6j7gc

What Else?

 Gonadal Vein Insufficiency: Pelvic Congestion Syndrome





Say Good-Bye to Varicose Veins!!! Thank You!

Jie Mao, M.D.
Interventional Radiology
303-500-8034

