Deptions Knee Pain

Understanding Knee Arthritis

Michael J. Repine MD Boulder Medical Center Orthopedics (303) 872-4018



Boulder Community Health

Arthritis is COMMON

More than 43 million people have some form of arthritis. It is estimated that the number of people affected by arthritis will increase to 60 million by 2020.

Source: CDC



This program will touch upon the following topics:

- Review of Knee Anatomy
- Discussion of Arthritis
- Latest Treatment Options for Knee Arthritis
- Expectations/Outcomes

About Myself

Oldest of six Identical twin Colorado native Two young boys





About Myself

Oldest of six

Identical twin

Colorado native

Two boys

I enjoy traveling and languages



Your Treatment Options

Your Treatment Dytions 歃

Options Knee Pain

About My Practice

Undergraduate at CU Boulder

University of Colorado School of Medicine for medical school and residency

Board certified in 2005, 2015

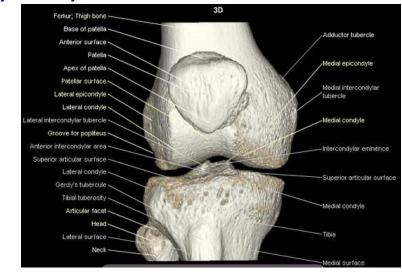
Fourteen years at the Boulder Medical Center

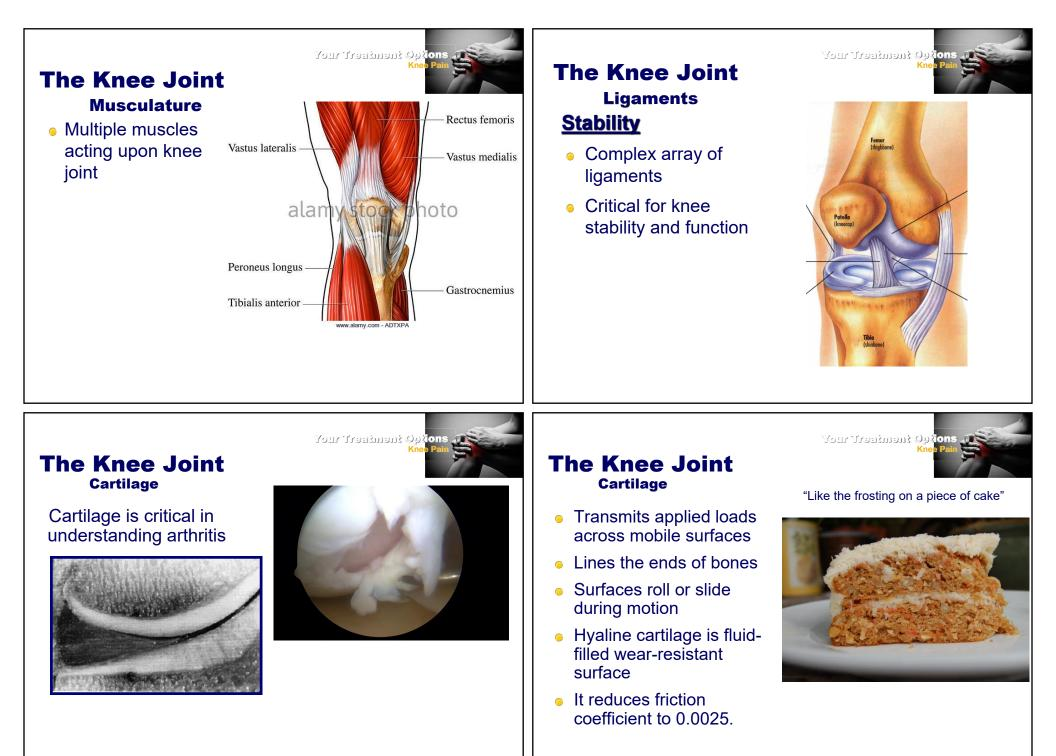
In addition to the management of arthritis, I enjoy trauma, sports-related and hand injuries



Normal Knee

Bony Anatomy





Normal Cartilage

"Like the tires on your car"



Healthy, normal

Damaged Cartilage



When the cartilage is thinned or absent, problems such as pain, instability, limited motion occur.

This mechanical wearing of the cartilage surface leads to deterioration in the joint or ARTHRITIS

Your Treatment Opt<mark>ions 歃</mark>

What is **ARTHRITIS**?



Definition: Inflammation of a joint, usually accompanied by pain, swelling, and stiffness.

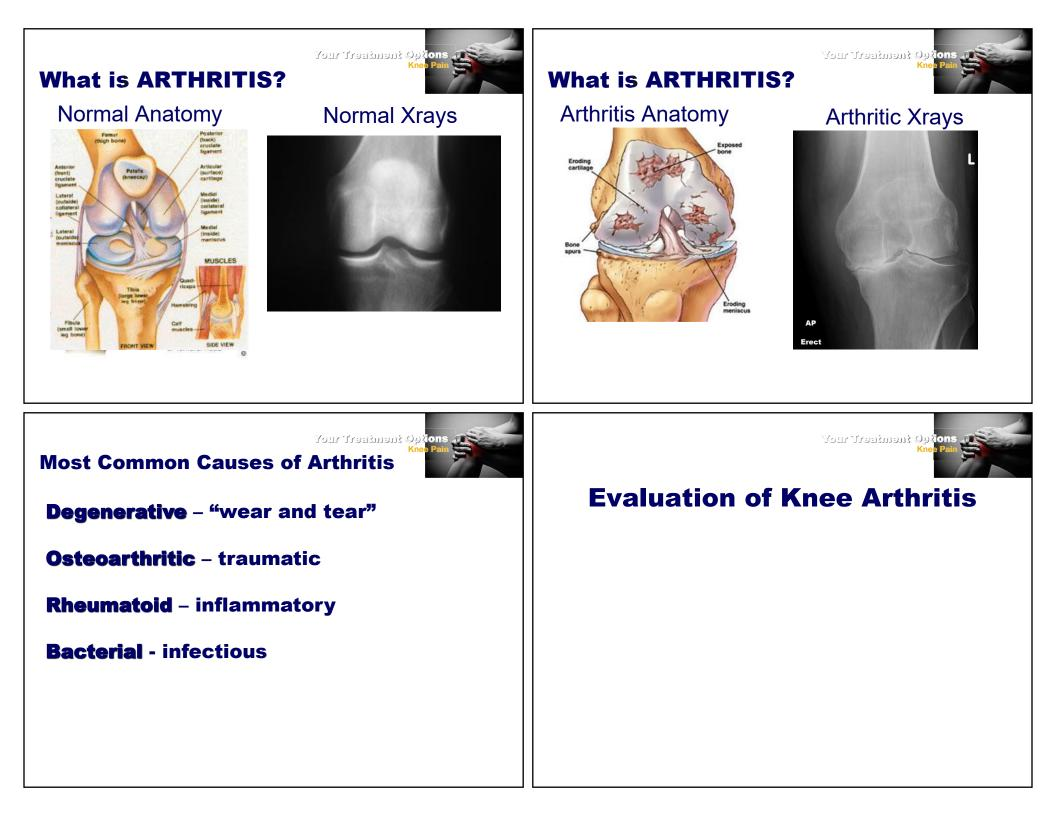
What is **ARTHRITIS**?

Definition: The mechanical wearing of the cartilage surface resulting in pain and limited function.

Importantly, this mechanical change is accompanied by biochemical changes







Your Treatment Options

Diagnosing Knee Pain

- Medical history
- Physical examination
- X-rays, Radiographic Studies
- Other tests



PAIN

- Weight-bearing activities
- While sleeping at night
- Located across entire knee or focally to an area
- Usually slow in onset



วังบา ไรอะเร่นาอกร่ ออร่**tons** Knee Pain

Your Treatment Options

Diagnosis

Medical History

- How and when did the pain start?
- If the pain has occurred before, how was it treated?
- What activities aggravate the pain?
- What activities relieve the pain?

Diagnosis

Physical Examination

- Tenderness to the touch
- Weakness in the muscles
- Extent of passive and active range of motion
- Crepitation



Your Treatment Options 🐽



X-ray Evaluation

X-rays of an arthritic knee:

- narrowing of the joint space
- cystic changes in the bone
- formation of bone spurs (osteophytes)



Non-Surgical Treatment

Options for Arthritis

Your Treatment Options

Diagnosis

Additional Tests

- Blood tests
- Computerized Topography (CT) scans
- Magnetic Resonance Imaging (MRI) scans
 - Best non-surgical modality to identify focal cartilage defects
- Arthroscopy
 - Small areas of traumatic arthritis, loose bodies



Vour Treatment Opt<mark>ions -Knee Pain</mark>

Vour Treatment Options Knee Pair

Physical Therapy

- Almost always start with physical therapy
 - Improve range of motion
 - Improve strength
 - Decreases pain



Nonsurgical treatment options

Medications

- NSAIDS
 - Decreases inflammation
 - Decreases pain



Your Treatment Opt<mark>ions 🕡</mark>

Nonsurgical treatment options

Supplements

- Lots of claims
- NONE have passed
 FDA testing as proven
- Personal trials



Your Treatment Opt<mark>ions</mark> 🔬

Your Treatment Options Knee Pair Nonsurgical treatment options

Cortisone injection PROS

- Relatively easy
- Excellent diagnostic tool
- Well-tolerated
- Very predictable reduction in pain



Nonsurgical treatment options

Cortisone injection

- Must be placed carefully
- Masks symptoms
- Can soften cartilage
- Used to "buy" time



Your Treatment Opt<mark>ions 🚲</mark>

Nonsurgical treatment options

Viscosupplement

Purify Hylauronic acid from rooster combs or bacterial growth

"Oil-additive" to joint fluid

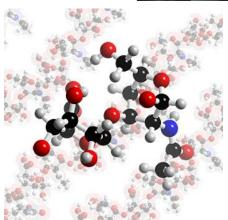


Your Treatment Opt<mark>ions</mark> 🔬

Nonsurgical treatment options

Viscosupplement PROS

- Protects remaining cartilage
- Improves biochemical environment of joint
- Reliable reduction in pain



Your Treatment Opt<mark>ions</mark> 4

Your Treatment Opt<mark>ons ()</mark> Knee Pain

Nonsurgical treatment options

Viscosupplement CONS

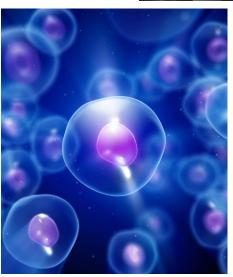
- NONE
 - * With appropriate patient selection
- Small potential for reaction with repetitive administration



Nonsurgical treatment options

Stem Cell Therapy

- Great claims of what can be treated
- Promising early anecdotal reports
- Expensive
- Likely the best future option for moderate arthritis



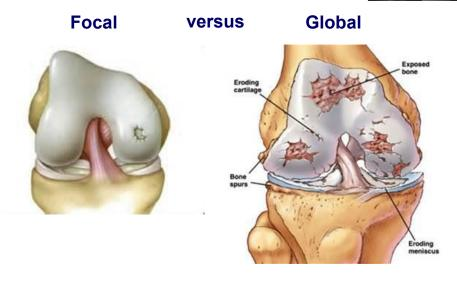
Your Treatment Opt<mark>ions 🕡</mark>

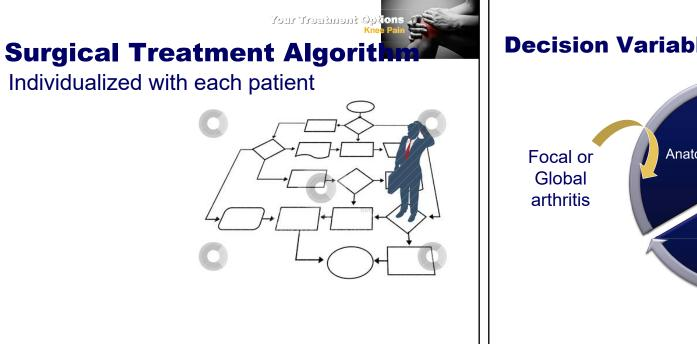
Surgery Treatment Options

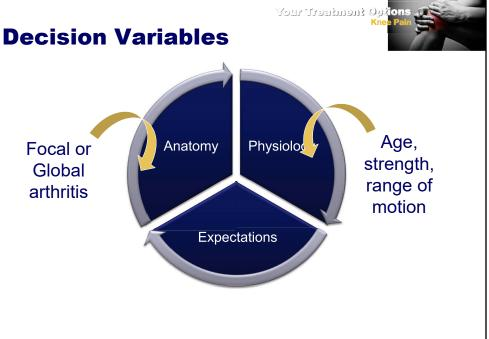
Your Treatment Options

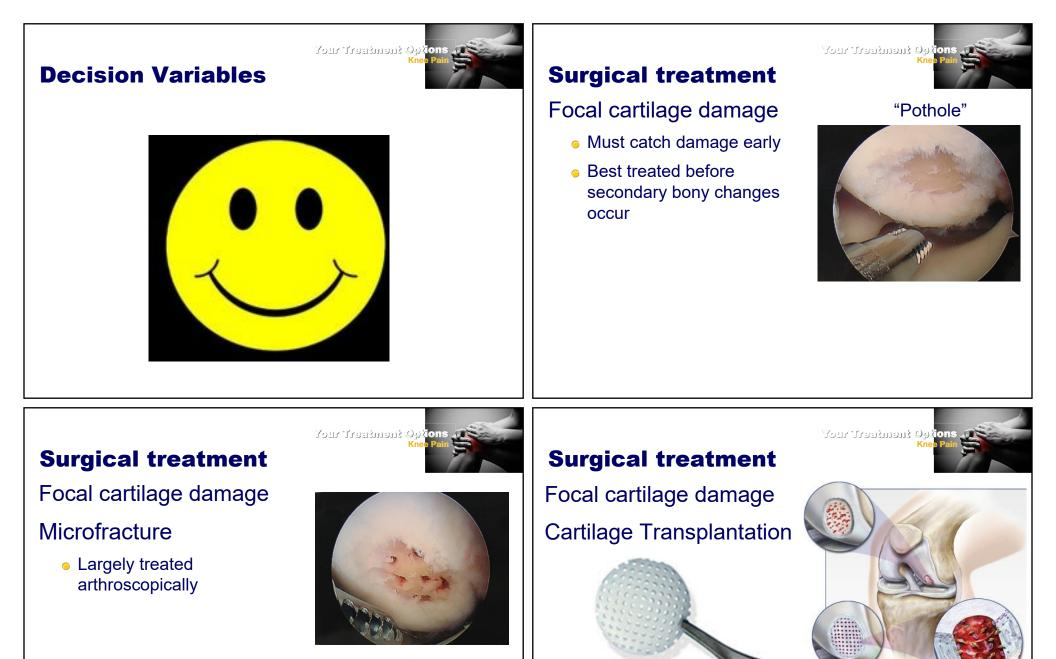


Surgical Treatment Algorithm

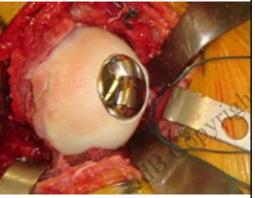












Your Treatment Opt<mark>ions</mark> 🗸

Your Treatment Options



Surgical Treatment

Global Arthritis

Surgical treatment

More advanced arthritis requires more advanced surgical options



ions 🔬 them is a structure and the second structure and the second structure and the second structure and structu

Surgical treatment

Advanced Arthritis

- Patient determines the appropriate time for surgical intervention
- Influenced by Xray
- Unlike hip arthritis, You CAN "miss the boat" for certain procedures



Your Treatment Opt<mark>ions 🕡</mark>

At this point decision is between a **partial** knee replacement versus a **total** knee replacement.

Surgical treatment

My Philosophy:

Do <u>ONE</u> surgery well



Your Treatment Options 🚈

Surgical treatment

Partial versus Total Patient Variables Age Weight Range of motion Alignment Additional arthritis? X-rays Expectations



Your Treatment Opt<mark>ions (</mark>

Surgical treatment

Partial Knee Replacement

 Three distinct compartments





Partial Knee Replacement

Makoplasty technique



Your Treatment Options 🧃 Knee Pain

Surgical treatment

Partial Knee Replacement

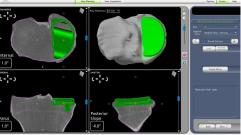
Computer assisted

Preoperatively template from CT Scan

Extreme precision



Your Treatment Options



Your Treatment Opt<mark>ions 歃</mark>

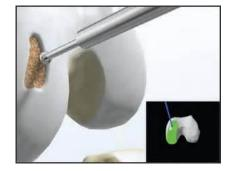
Surgical treatment



Partial Knee Replacement

Partial Knee Replacement

Resurfacing











Total Knee Replacement

Tri-compartmental arthritis Mal-alignment Knee contractures Patient factors



Your Treatment Opt<mark>ions 🔬</mark>

Surgical treatment

Total Knee Replacement

Makoplasty technique

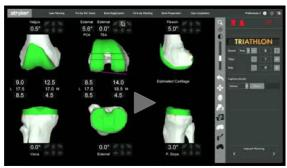


Your Treatment Opt<mark>ions</mark>

Your Treatment Options

Computer Assisted Knee Replacem Makoplasty

- Technique:
 - Preoperative CT scan data is synced to intraoperative data with a probe
 - Implant positioning and surgical resection can be planned before any cuts are actually made



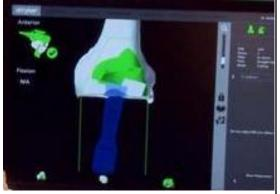
Surgical treatment

Total Knee Replacement

Computer assisted

Preoperatively template from CT Scan

Extreme precision



Your Treatment Opt<mark>ions 🕡</mark>

Total Knee Replacement

Real time guidance

Balance knee ligaments

Less invasive



Your Treatment Options 🧃

Surgical treatment

Total Knee Replacement "Game changer"



Your Treatment Opt<mark>ions 🐲</mark>

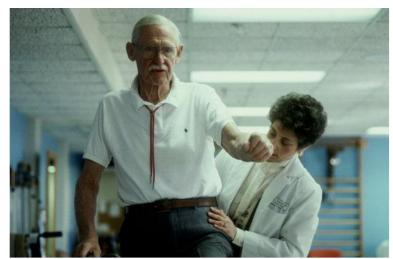
Your Treatment Opt<mark>ions a</mark> Knee Pain

Surgical treatment

Total Knee Replacement "Game changer"



Recovery



Recovery

- Begins immediately
- Improvements in anesthesia/pain control also facilitate immediate mobility
- Start working with therapy to get out of bed

• WBAT



Your Tradinani Opi<mark>tons</mark> 👩

Summary

- You choose the time to intervene for knee replacement
- Have to work hard at recovery
- Very predictable outcome with a painless and fully functional knee joint



Thank You



Michael J. Repine MD **Boulder Medical Center Orthopedics** (303) 872-4018





Replaced Knee X-ray





Your Treatment Options 🐽